# **Input Modules**

Models BAL2S, BRG1R, MAX1R, MIC1S, MIC2S, MIC1X, MIC2X, SAX1R, TBL1S, TEL1S, TNG1S



#### **DESCRIPTION**

Bogen's advanced plug-in modules provide a wide range of functions to support a variety of applications.

These modules support different signal-source requirements, including the ability to interface to balanced and unbalanced high- and low-level inputs, stereo or mono, telco systems, and microphones.

# **FEATURES**

#### **BALANCED (BAL2S)**

Stereo, balanced input module

- Stereo, high-impedance, balanced inputs
- · Professional-quality, low noise performance
- Selectable gain of 0 or 18 dB
- Mutable by higher priority modules
- · Variable ducking level when muted
- · Fade back from mute
- Screw terminal connections

#### **BRIDGING (BRG1R)**

Daisy chain multiple amplifiers input module

- Gain/Trim control
- Input signal available at buffered output
- Mute send & receive
- · Variable ducking level when muted
- Fade back from mute
- 4 Priority levels
- Buffered output not mutable
- Bus assignable
- RCA input and output connectors

## **MONO AUX (MAX1R)**

Unbalanced mono input module

- Gain/Trim control
- Bass & Treble controls
- Gating w/Threshold & Duration
- Mute send & receive
- · Variable ducking level when muted/gated
- Fade back from mute/gate
- 4 Priority levels
- Bus assignable
- RCA connectors

#### **MICROPHONES (MIC1S, MIC1X)**

Transformer-balanced, low-impedance microphone input modules

- Gain/Trim control
- Bass & Treble controls
- Noise gate w/Threshold & Duration
- Limiter w/Threshold control
- 24V Phantom power
- Mute send & receive
- 4 Priority levels
- Bus assignable
- · Balanced, transformer-isolated
- Screw terminal (MIC1S); XLR connector (MIC1X) models

#### **MICROPHONES (MIC2S, MIC2X)**

Electronic-balanced, low-impedance microphone input modules

- Gain/Trim control
- High Cut/Low Cut controls
- Voice Enhancement control
- Noise gate w/Threshold control
- Limiter w/Threshold control
- 24V Phantom power
- Mute send & receive
- 4 Priority levels
- Bus assignable
- · Electronically balanced
- Screw terminal (MIC2S); XLR connector (MIC2X) models

# STEREO AUX (SAX1R)

Unbalanced stereo input module

- Gain/Trim control
- Bass & Treble controls
- Gating w/Threshold & Duration
- Mute send & receive
- · Variable ducking level when muted/gated
- Fade back from mute/gate
- 4 Priority levels
- Stereo-to-mono summing option
- Bus assignable
- RCA connectors

#### TRANSFORMER-BALANCED (TBL1S)

Transformer-balanced AUX input moduleE

- Transformer-isolated line-level input
- Gain/Trim control
- Bass & Treble controls
- Gating w/Threshold & Duration
- Mute send & receive
- Variable ducking level when muted/gated
- · Fade back from mute/gate
- 4 Priority levels
- Bus assignable
- Pluggable screw terminal connections

# **TELEPHONE (TEL1S)**

Telephone interface input module

- Loop start or ground start trunk interfacing (requires external power supply)
- Dry loop interface to paging ports
- Audio-activated paging in dry loop
- Gain/Trim control
- Limiter
- Noise gate w/Threshold & Duration
- Mute send & receive
- 4 Priority levels
- Bus assignable
- Transformer-isolated
- Screw terminal connections

#### **TONE GENERATOR (TNG1S)**

Multiple tone generator input module

- Select 4 of 8 tones to trigger
- 512 Hz Burst/steady, slow whoop, siren, mechanical bell, Klaxon, night ringer, double chime, & doorbell tones
- Momentary & continuous playback modes
- Screw terminal trigger connections
- Level control
- Microprocessor-controlled operation
- Mute send & receive
- 4 Priority levels



Printed in U.S.A. 0507 ©2005 Bogen Communications, Inc. 54-5093-01C Specifications subject to change without notice.



# **Balanced Input Module (BAL2S)**

Gain 0 dB (or +18 dB; switch selectable per channel)

Frequency Response +0/-3 dB, 5 Hz-100 kHz

S/N (20 Hz - 20 kHz) -100 dBV

Distortion < 0.005%, 20 Hz-20 kHz Input Impedance 10k ohms (unbalanced) 20k ohms (balanced)

Ducking (level) -10 dB to -48 dBCMRR > 80 dB @ 1 kHz

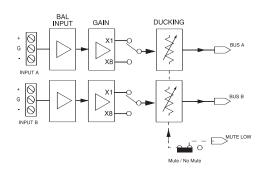
Controls Ducking
Priority Lowest or none
Connector 6-position barrier strip

Power ±24 V DC

Dimensions  $1-3/8" \text{ W} \times 3-1/8" \text{ H} \times 3-1/2" \text{ D}$ 

Weight 2.8 oz.

All measurements at 0 dB gain unless otherwise noted.



# **Bridging Input Module (BRG1R)**



Gain -5 dB to 5 dB Frequency Response +0/-3 dB, 5 Hz-100 kHz

S/N (20 Hz - 20 kHz) -100 dBV

Distortion < 0.005%, 20 Hz-20 kHz Input Impedance 10k ohms (balanced)

Output Impedance 200 ohms (pseudo-balanced)
Ducking (level) -10 dB to -48 dB
Gate Threshold 3 mV to 30 mV

Gate Threshold 3 mV to 30 mV
Gate Duration 0.5s to 5s

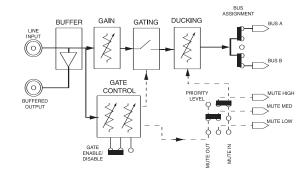
CMRR > 60 dB @ 1 kHz

Priority Four levels
Controls Gain, Ducking,
Gate Threshold,
Gate Duration

Connector RCA Type Power ±24 V DC

Dimensions  $1-3/8" \text{ W} \times 3-1/8" \text{ H} \times 3-1/2" \text{ D}$ 

Weight 2.3 oz.



#### Mono Aux Input Module (MAX1R)



Gain -20 dB to 6 dB Frequency Response +0/-3 dB, 5 Hz-100 kHz

S/N (20 Hz - 20 kHz) -100 dBV

Distortion < 0.005%, 20 Hz-20 kHz

Input Impedance 50k ohms

Tone ±10 dB @ 100 Hz & 10 kHz

Ducking (level)

Gate Threshold

Gate Duration

Priority

-10 dB to -48 dB

3 mV to 30 mV

0.5s to 5s

Four levels

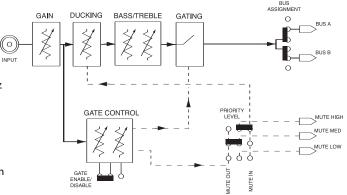
Controls Gain, Bass, Treble, Ducking,

Gate Threshold, Gate Duration RCA type

Connector RCA type Power  $\pm 24 \text{ V DC}$ 

Dimensions 1-3/8" W x 3-1/8" H x 3-1/2" D

Weight 2.6 oz.



## Microphone Input Module (MIC1S)

LIMIT 0

28 dB to 62 dB Frequency Response +0/-3 dB, 10 Hz-20 kHz -75 dBV @ 52 dB gain, S/N (20 Hz - 20 kHz)

-127 dBV EIN

Distortion < 0.1%, 20 Hz-20 kHz

Input Impedance 600 ohms

±10 dB @ 100 Hz & 10 kHz Tone

-10 dBV to off Limit (threshold) Gate Threshold 3 mV to 30 mV Gate Duration 0.5s to 5s **CMRR** > 80 dB @ 1 kHz

Priority Four levels

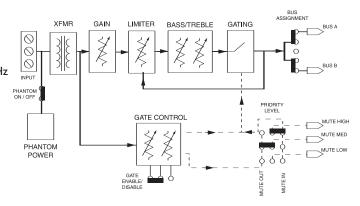
Phantom Power 24V DC (defeatable) Controls

Gain, Bass, Treble, Limit, Gate Threshold, Gate Duration

Connector Screw Terminal Power ±24 V DC

Dimensions 1-3/8" W x 3-1/8" H x 3-1/2" D

Weight 3.6 oz.



#### Microphone Input Module (MIC1X)



28 dB to 62 dB Gain +0/-3 dB, 10 Hz-20 kHz Frequency Response S/N (20 Hz - 20 kHz) -75 dBV @ 52 dB gain,

-127 dBV EIN < 0.1%, 20 Hz-20 kHz

Distortion Input Impedance 600 ohms

Tone

±10 dB @ 100 Hz & 10 kHz Limit (threshold) -10 dBV to off

Gate Threshold 3 mV to 30 mV Gate Duration 0.5s to 5s **CMRR** > 80 dB @ 1 kHz Priority Four levels

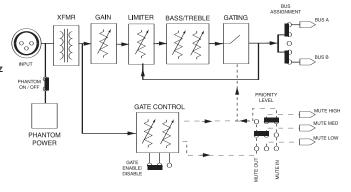
Phantom Power 24V DC (defeatable) Controls Gain, Bass, Treble, Limit,

Gate Threshold, Gate Duration

Connector **XLR** ±24 V DC Power

**Dimensions** 1-3/8" W x 3-1/8" H x 3-1/2" D

Weight 3.6 oz.



#### Microphone Input Module (MIC2S)



18 dB to 62 dB Gain Frequency Response +0/-3 dB, 10 Hz-40 kHz S/N (20 Hz - 20 kHz) -75 dBV @ 52 dB gain,

-127 dBV EIN

< 0.1%, 20 Hz-20 kHz Distortion

Input Impedance 600 ohms

Limit (threshold)

Gate Threshold

**CMRR** 

Tone -10 dB @ 100 Hz & 3 kHz

(cut only) -10 dBV to off 3 mV to 30 mV > 80 dB @ 1 kHz

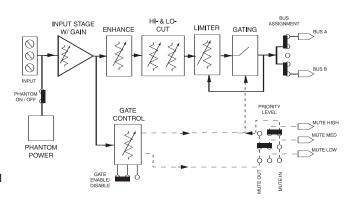
Priority Four levels Phantom Power 24V DC (defeatable)

Controls Gain, Low Cut, High Cut, Enhance, Limit, Gate Threshold

Screw Terminal Connector Power ±24 V DC

1-3/8" W x 3-1/8" H x 3-1/2" D **Dimensions** 

Weight 2.2 oz.



# Microphone Input Module (MIC2X)



Gain 18 dB to 62 dB
Frequency Response +0/-3 dB, 10 Hz - 40 kHz

S/N (20 Hz - 20 kHz) -75 dBV @ 52 dB gain, -127 dBV EIN

Distortion < 0.1%, 20 Hz - 20 kHz

Input Impedance 600 ohms
Tone -10 dB @ 100 Hz & 3 kHz

(cut only)
Limit (threshold) -10 dBV to off
Gate Threshold 3 mV to 30 mV
CMRR > 80 dB @ 1 kHz

Priority Four levels
Phantom Power 24V DC (defeatable)

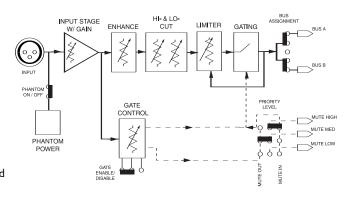
Controls Gain, Low Cut, High Cut,

Enhance, Limit, Gate Threshold

Connector XLR Power ±24 V DC

Dimensions  $1-3/8" \text{ W} \times 3-1/8" \text{ H} \times 3-1/2" \text{ D}$ 

Weight 2.2 oz.





#### Stereo Aux Input Module (SAX1R)

Gain -20 dB to 6 dB

Frequency Response +0/-3 dB, 5 Hz - 100 kHz

S/N (20 Hz - 20 kHz) -100 dBV

Distortion < 0.005%, 20 Hz - 20 kHz

Input Impedance 50k ohms

Tone ±10 dB @ 100 Hz & 10 kHz

Ducking (level)
Gate Threshold
Gate Duration
Priority

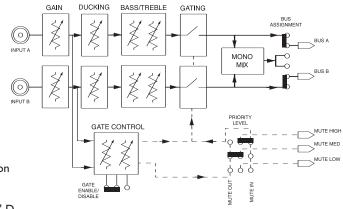
-10 dB to -48 dB
3 mV to 30 mV
0.5s to 5s
Four levels

Controls Gain, Bass, Treble, Ducking, Gate Threshold, Gate Duration

Connector RCA type Power ±24 V DC

Dimensions  $1-3/8" \text{ W} \times 3-1/8" \text{ H} \times 3-1/2" \text{ D}$ 

Weight 2.6 oz.





# Transformer-Balanced Input Module (TBL1S)

Gain -11 dB to +19 dB Frequency Response 10 - 40 kHz (+0/-3 dB) S/N (20 Hz - 20 kHz) -75 dBV

Oistortion < 0.3% 20 Hz - 20 kHz @ 1V

Input Impedance 10k ohms/600 ohms (jumper selectable)

Gate Threshold
Gate Duration
Priority
Duck Level

5 mV to disable
0.5s to 5s
Four levels
-10 dB to -72 dB

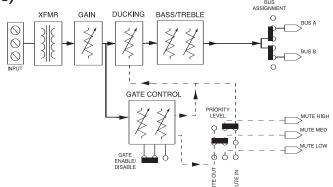
Tone +/- 10 dB @ 100 Hz & 10 kHz CMRR > 80 dB @ 1 kHz

Controls
Gain, Bass, Treble, Duck,
Gate Threshold, Gate Duration
Connector
Pluggable Euro Screw Type

Power ±24 V DC

Dimensions  $1-3/8" \text{ W} \times 3-1/8" \text{ H} \times 3-1/2" \text{ D}$ 

Weight 3.8 oz.



# **Telephone Input Module (TEL1S)**



Gain 0 dB to 30 dB

Frequency Response +0/-3 dB, 20 Hz - 20 kHz S/N (20 Hz - 20 kHz) -90 dBV @ 30 dB of gain,

-120 dBV EIN

Distortion < 0.1%, 20 Hz - 20 kHz
Input Impedance Dry loop 30k ohms,
Wet loop 1k ohms

Limit (threshold) -10 dBV to off
Gate Threshold 3 mV to 30 mV
Gate Duration 0.5s to 5s
Priority Four levels

External Power 48V DC (for talk battery) CMRR > 80 dB @ 1 kHz

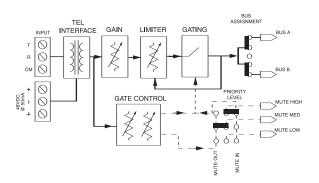
Controls
Gain, Limit,
Gate Threshold,
Gate Duration

Connector 6-position barrier strip

Power ±24 V DC

Dimensions 1-3/8" W  $\times$  3-1/8" H  $\times$  3-1/2" D

Weight 2.8 oz.



# LEVEL TH T1 T2 D T3 T4 COM

# **Tone Generator Input Module (TNG1S)**

Max. Output Level 1.8V Max. Contact Resist. 100 ohms

Tones 8 total, 4 selectable;

512 Hz Burst/steady,

slow whoop, siren, mechanical bell, Klaxon, night ringer, double chime, & doorbell

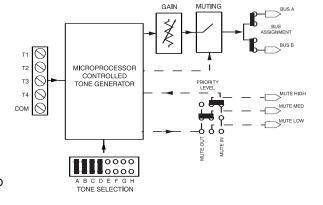
Priority Four levels
Controls Level

Connector 5-position barrier strip

Power ±24 V DC

Dimensions  $1-3/8" \text{ W} \times 3-1/8" \text{ H} \times 3-1/2" \text{ D}$ 

Weight 2 oz.



#### **ARCHITECT & ENGINEER SPECIFICATIONS\***

Balanced Input Module (BAL2S) The BAL2S input module shall be a stereo, high-impedance, electronically-balanced input module. It shall be mutable by higher priority modules and shall feature an internal PCB jumper to enable or disable muting from the priority bus system. It shall have a continuously variable ducking control that will enable attenuation of the input signal from a minimum of 10 dB to a maximum of 48 dB relative to the normal unmuted condition. The module shall have a rapid mute when the mute function is activated and a gradual fade back from mute when the mute control is deactivated. Gain shall be switch selectable per channel and shall be 0 dB or +18 dB.

Bridging Input Module (BRG1R) The BRG1R input module shall have a mono-balanced input and a buffered pseudobalanced output that will enable the connection of several amplifiers to each other in a daisy chain configuration without creating ground loops between units. It shall have an RCA jack for both the input and the output connections. The module shall have a gain/trim control that will allow the gain to be adjusted plus or minus 5 dB relative to 0 dB nominal gain. It shall have the ability to mute lower priority modules and be muted by higher priority modules. The module shall be able to assume any of 4 priority levels. It shall have a continuously variable ducking control that will enable attenuation of the input signal from a minimum of 10 dB to a maximum of 48 dB relative to the normal unmuted condition and a gradual fade back from mute when the mute control is deactivated. The buffered output shall not be mutable. The module shall have a VOX/gating circuit to control muting of lower priority modules and an internal gating circuit with controls for threshold and duration. The module's output shall be assignable to either or both of two mixing buses.

Mono Aux Input Module (MAX1R) The MAX1R module shall be a mono, high-impedance, unbalanced input module. The module shall have an RCA jack as its input connector. The module shall have a gain/trim control that will allow the gain to be adjusted from -20 dB to +6 dB relative to 0 dB nominal gain. It shall have the ability to mute lower priority modules and be muted by higher priority modules. The module shall be able to assume any of 4 priority levels. It shall have a continuously variable ducking control that will enable attenuation of the input signal from a minimum of 10 dB to a maximum of 48 dB relative to the normal unmuted condition and a gradual fade back from mute when the mute or gate control is deactivated. The module shall have a VOX/gating circuit to control muting of lower priority modules and its internal gating circuit, with controls for threshold and duration. The module shall have bass and treble controls with cut or boost of 10 dB at 100 Hz and 10 kHz, respectively. The module's output shall be assignable to either or both of two mixing buses.

Microphone Input Module (MIC1S) The MIC1S module shall have a transformer-isolated, balanced input with screw terminal connector. It shall interface with low-impedance dynamic microphones. It shall also interface with electret condenser microphones and shall have an internal 24V DC phantom power supply to provide the bias supply that is enabled by a PCB jumper. The module shall have a gain control that will allow the gain to be adjusted from 28 dB to 62 dB. It shall have the ability to mute lower priority modules and be muted by higher priority modules. The module shall be able to assume any of 4 priority levels. The module shall have a VOX/gating circuit to control muting of lower priority modules and its internal gating circuit with controls for threshold and duration. It shall have a built-in limiter, with a threshold control, to limit the maximum output level of the module. The module shall have bass and treble controls with cut or boost of 10 dB at 100 Hz and 10 kHz, respectively. The module's output shall be assignable to either or both of two mixing buses.

Microphone Input Module (MIC1X) The MIC1X module shall have a transformer-isolated, balanced input with XLR connector. It shall interface with low-impedance dynamic microphones. It shall also interface with electret condenser microphones and shall have an internal 24V DC phantom power supply to provide the bias supply that is enabled by a PCB jumper. The module shall have a gain control that will allow the gain to be adjusted from 28 dB to 62 dB. It shall have the ability to mute lower priority modules and be muted by higher priority modules. The module shall be able to assume any of 4 priority levels. The module shall have a VOX/gating circuit to control muting of lower priority modules and its internal gating circuit with controls for threshold and duration. It shall have a built-in limiter, with a threshold control, to limit the maximum output level of the module. The module shall have bass and treble controls with cut or boost of 10 dB at 100 Hz and 10 kHz, respectively. The module's output shall be assignable to either or both of two mixing buses.

Microphone Input Module (MIC2S) The MIC2S module shall have an electronically-balanced input with screw terminal connector. It shall interface with low-impedance dynamic microphones. It shall also interface with electret condenser microphones and shall have an internal 24V DC phantom power supply to provide the bias supply that is enabled by a PCB jumper. The module shall have a gain control that will allow the gain to be adjusted from 18 dB to 62 dB. It shall have the ability to mute lower priority modules and be muted by higher priority modules. The module shall be able to assume any of 4 priority levels. The module shall have a VOX/gating circuit to control muting of lower priority modules and its internal gating circuit with a threshold control. It shall have a builtin limiter, with a threshold control, to limit the maximum output level of the module. The module shall have bass and treble controls with cut only of 10 dB at 100 Hz and 3 kHz, respectively. The module shall have a voice enhancement control for improving voice intelligibility. The module's output shall be assignable to either or both of two mixing buses.

<sup>\*</sup> Architect & Engineer Specifications are available on the Bogen website in a Microsoft® Word document to assist you with preparing your bids.

#### **ARCHITECT & ENGINEER SPECIFICATIONS (cont.)**

Microphone Input Module (MIC2X) The MIC2X module shall have an electronically-balanced input with XLR connector. It shall interface with low-impedance dynamic microphones. It shall also interface with electret condenser microphones and shall have an internal 24V DC phantom power supply to provide the bias supply that is enabled by a PCB jumper. The module shall have a gain control that will allow the gain to be adjusted from 18 dB to 62 dB. It shall have the ability to mute lower priority modules and be muted by higher priority modules. The module shall be able to assume any of 4 priority levels. The module shall have a VOX/gating circuit to control muting of lower priority modules and its internal gating circuit with a threshold control. It shall have a built-in limiter, with a threshold control, to limit the maximum output level of the module. The module shall have bass and treble controls with cut only of 10 dB at 100 Hz and 3 kHz, respectively. The module shall have a voice enhancement control for improving voice intelligibility. The module's output shall be assignable to either or both of two mixing buses.

Stereo Aux Input Module (SAX1R) The SAX1R module shall be a stereo, high-impedance, unbalanced input module. The module shall have two RCA jacks for its input connectors. The module shall have a gain/trim control that will allow the gain to be adjusted from -20 dB to +6 dB relative to 0 dB nominal gain. It shall have the ability to mute lower priority modules and be muted by higher priority modules. The module shall be able to assume any of 4 priority levels. It shall have a continuously variable ducking control that will enable attenuation of the input signal from a minimum of 10 dB to a maximum of 48 dB relative to the normal unmuted condition and a gradual fade back from mute when the mute or gate control is deactivated. The module shall have a VOX/gating circuit to control muting of lower priority modules and its internal gating circuit, with controls for threshold and duration. The module shall have bass and treble controls with cut or boost of 10 dB at 100 Hz and 10 kHz, respectively. The module's outputs shall be independently assignable to each of two mixing buses. The module shall allow stereo sources to be summed and sent mono to either or both of two mixing buses.

Transformer-Balanced Input Module (TBL1S) The TBL1S input module shall be a transformer-isolated, line-level, balanced input module. The module shall have a pluggable 3pin screw terminal input barrier strip connector to make the input connection. The module shall have a jumper selectable input impedance of 600 ohms or 10k ohms. The module shall have a gain/trim control that will allow the gain to be adjusted from -11 dB to +19 dB. It shall have the ability to mute lower priority modules and be muted by higher priority modules. The module shall be able to assume any of 4 priority levels. The module shall have a VOX/gating circuit to control muting of lower priority modules and its internal gating circuit with controls for threshold and duration. It shall have a continuously variable ducking control that will enable attenuation of the input signal from a minimum of -10 dB to a maximum of -72 dB relative to the normal unmuted condition and a gradual fade back from mute when the mute or gate control is deactivated. The module's output shall be assignable to either or both of two mixing buses.

Telephone Input Module (TEL1S) The TEL1S module shall have a transformer-isolated, balanced input and configuration jumpers that will allow it to interface with both wet and dry loop telephone systems. In the dry loop mode, this module shall allow connections to page port systems. In the wet mode of operation, it shall allow connections to both ground start and loop start telephone systems. The module shall have a 6-pin screw terminal input barrier strip connector to make the input connection. The module shall provide for the connection of an external talk-battery power supply of 48V DC. The module shall have a gain control that will allow the gain to be adjusted from 0 dB to 30 dB. It shall have the ability to mute lower priority modules and be muted by higher priority modules. The module shall be able to assume any of 4 priority levels. The module shall have a VOX/gating circuit to control muting of lower priority modules and its internal gating circuit with controls for threshold and duration. It shall have a builtin limiter, with a threshold control, to limit the maximum output level of the module. The module's output shall be assignable to either or both of two mixing buses.

Tone Generator Input Module (TNG1S) The TNG1S input module shall be a multiple tone generator input module. The module shall have a 5-pin screw terminal input barrier strip connector to make the trigger connections. The module shall include 8 tones: 512 Hz burst/steady, slow whoop, siren, mechanical bell, Klaxon, night ringer, double chime, and doorbell tones. The module shall permit 4 of the 8 tones to be triggered. Momentary and continuous playback modes shall be available. The module shall have a level control. It shall have the ability to mute lower priority modules and be muted by higher priority modules. The module shall be able to assume any of 4 priority levels. The module shall have a gradual fade back from mute when the mute control is deactivated. The module's output shall be assignable to either or both of two mixing buses.



50 Spring Street, Ramsey, New Jersey 07446, U.S.A. Tel: 201-934-8500 Fax 201-934-9832 www.bogen.com